



THE PATH FORWARD

BELIEVE

EMPOWER











BROWARD



Regional Meeting: Pines Middle School



Regional Meeting Agenda

Tonight's Order of Events:

- ≻ Welcome
- Presentation of Proposal
- Public Input/Q&A Session
- ThoughtExchange Activity
 - Mobile Device Required
- Engagement Summary







Redefining Our Schools 2024/25 Timeline

Timeline		
9/11 – 9/18/2024	Meetings with Municipalities having zones of under-enrollment	
9/16 - 10/1/2024	Community Meeting to discuss options for schools in under-enrollment zones	
9/17/2024	Workshop: Redefining Broward Schools Part 2: present schools to address, timeline, committee options, evaluation considerations	
10/8/2024 (Now)	Workshop: Redefining Broward Schools Part 2B: present schools to address, timeline, committee options, evaluation considerations	
10/15/2024	Regular School Board Meeting: Resolution to Establish School Boundary Committee	
10/16/2024 -11/1/2024	Committee Selection Recruitment	
11/13/2024	School Boundary Committee Orientation	
11/18/2024 -11/20/2024	Regional Stakeholder Engagement- Meetings for All Identified Schools and Communities	
12/2/2024	Boundary Committee Votes on Recommendations to School Board	
12/10/2024	School Board Workshop Redefining Schools 3 Rule Development to Present all Proposals and Committee Recommendations	
12/11/2024	Superintendent's Final School Attendance Area Boundary and Usage Recommendations for 2025/26 Memo	
1/22/2025	Special School Board Rule Making Meeting to Adopt Recommendations	
1/23/2025	Notification to Students, Parents, and Staff Impacted by Adopted Changes	



We Are Here



Tonight's Discussion

For tonight's discussion we'll be talking about the following schools:

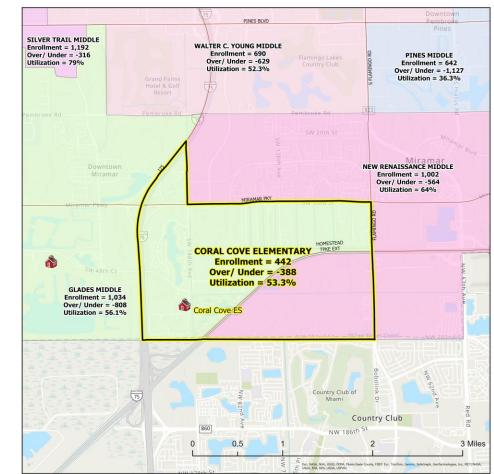
- Coral Cove Elementary: Reconfigure as K-8
- Silver Lakes Elementary, Silver Shores Elementary, and Silver Palms Elementary: Consolidate Silver Shores into Silver Lakes and Silver Palms; create full choice K-5 or K-8 in Silver Shores
- Hollywood Central Elementary: Reconfigure as K-8
- **Pines Middle:** Reconfigure as 6-12
 - Knowing where we are now with data, we ask that you think about the best approach to address the needs presented based on these proposals.
 - > Please give us your honest and transparent feedback.





Coral Cove Elementary Potential K-8 Reconfiguration

- Reconfigure Coral Cove Elementary as a K-8 school
- Currently 511 6th-8th grade public school (BCPS + charter) students living in Coral Cove ES boundary
 - 118 (23.1%) attend their assigned middle school
 - 68 attend Glades Middle
 - 50 attend New
 Renaissance Middle
 - 299 (58.6%) attend charter schools

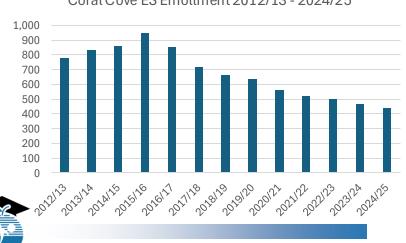


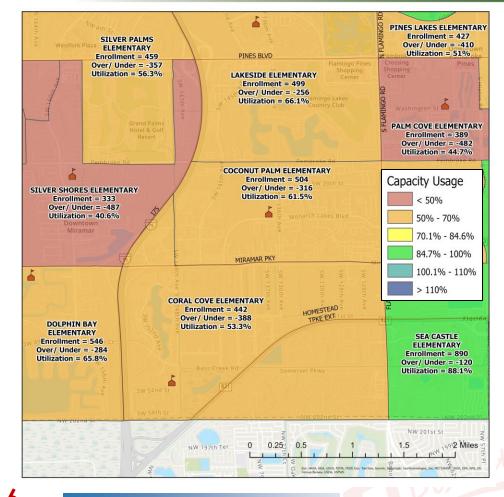




Coral Cove Elementary Enrollment and Capacity Usage

- Total Students Living In Boundary = 836
- In-Boundary Students Attending = 371
- Percent of Assigned Students
 Attending = 44.4%
- Out-of-Boundary Students = 71
- ESE Classes = 3
- Prekindergarten Classes = 1





Coral Cove ES Enrollment 2012/13 - 2024/25



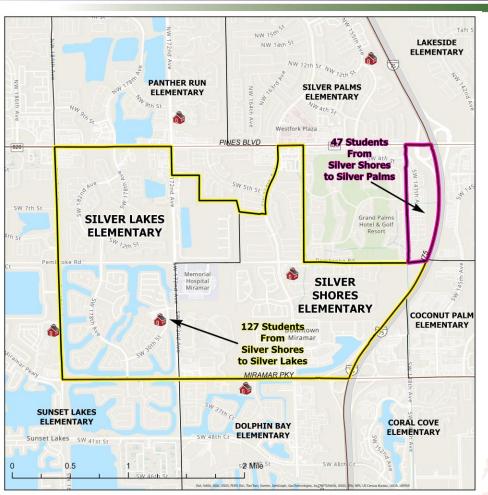
Coral Cove Boundary Considerations

Consideration	
Impact on Enrollment	Coral Cove Elementary current enrollment= 442 students/ 53.3% capacity usage; proposal would result increase enrollment by adding three grade levels
Impact on Feeder Patterns	No impact; middle school enrollment is a choice option
Impact on Neighborhood Integrity	Improves neighborhood integrity by allowing students to remain in their community from through 8 th grade
Impact on Distance to School	Improves distance to school for 6 th – 8 th grade students who currently have to travel to either Glades Middle or New Renaissance Middle
Impact on School Diversity	Is not anticipated to impact diversity as 6 th - 8th grade students will matriculate from elementary grades at Coral Cove Elementary
Impact on Students with Special Needs	Coral Cove Elementary: 93 ESE students/ 4 ESE special programs
	7



Consolidate Silver Shores into Silver Lakes and Silver Palms

- Combine Silver Lakes Elementary and Silver Shores Elementary so that all inboundary students attend Silver Lakes Elementary
- Move the portion of the current Silver Shores Elementary north of Pembroke Road into Silver Palms Elementary
- Create a full choice K-5 or K-8 School at Silver Shores Elementary with a specialized theme of study based on community input
- Reserve a defined number of choice seats for students who reside in the current Silver Shores Elementary boundary
- Consider availability of space to maintain current programs for students
 with special needs at all three schools

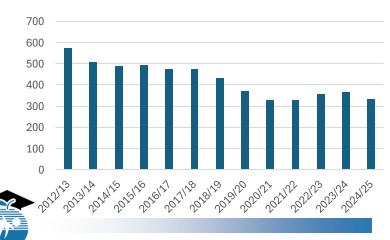




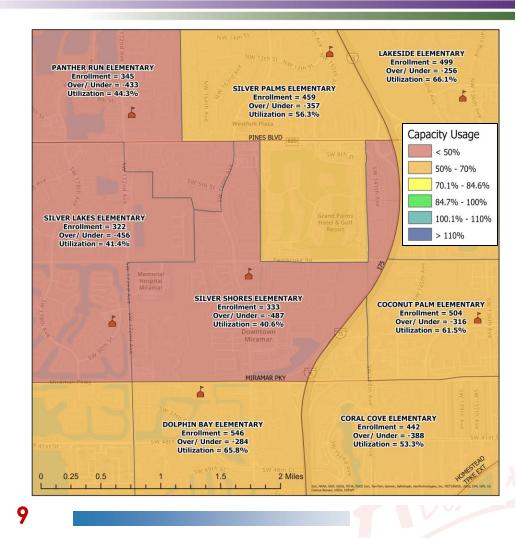


Silver Shores Elementary Enrollment and Capacity Usage

- Total Students Living In Boundary = 525
- In-Boundary Students Attending = 174
- Percent of Assigned Students
 Attending = 33.1%
- Out-of-Boundary Students = 159
- ESE Classes = 12
- Prekindergarten Classes = 0





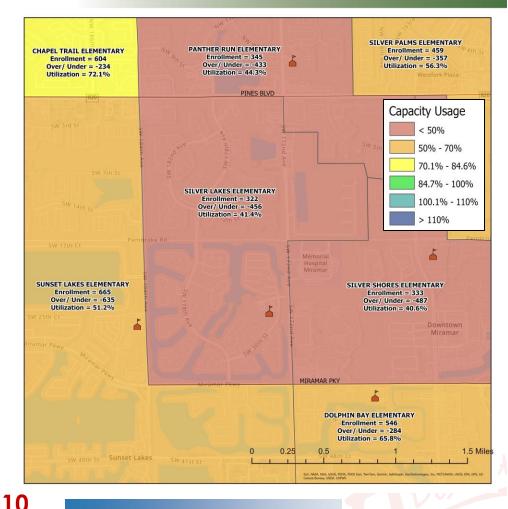




Silver Lakes Elementary Enrollment and Capacity Usage

- Total Students Living In Boundary = 660
- In-Boundary Students Attending = 237
- Percent of Assigned Students
 Attending = 35.9%
- Out-of-Boundary Students = 85
- ESE Classes = 7
- Prekindergarten Classes = 0

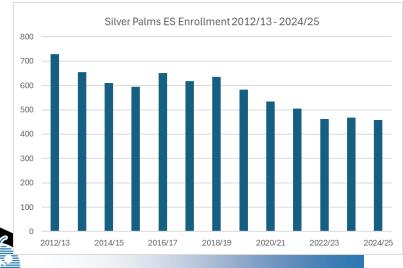


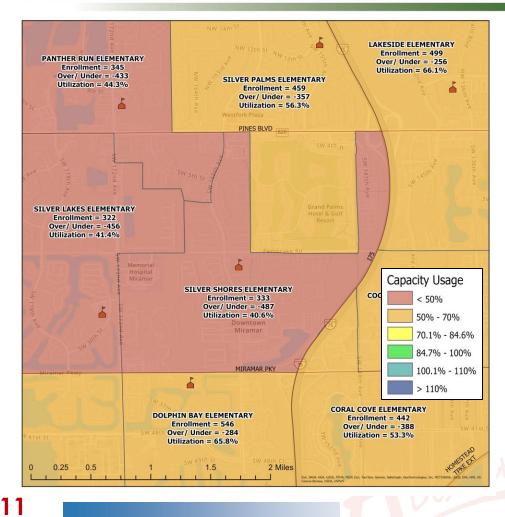




Silver Palms Elementary Enrollment and Capacity Usage

- Total Students Living In Boundary = 764
- In-Boundary Students Attending = 348
- Percent of Assigned Students
 Attending = 45.5%
- Out-of-Boundary Students = 111
- ESE Classes = 4
- Prekindergarten Classes = 1







Silver Shores/ Silver Lakes/ Silver Palms Boundary Considerations

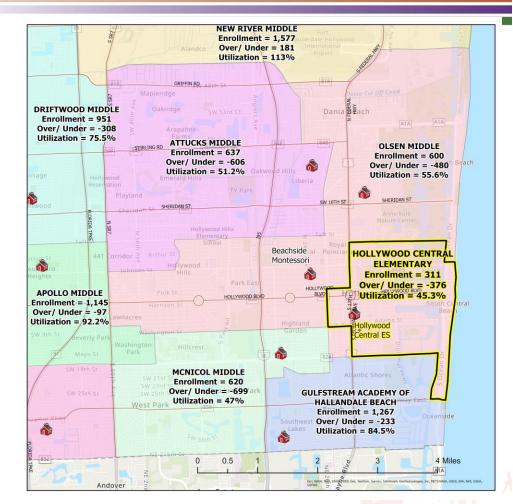
Redefining Our Schools	Boundary Considerations
Consideration	
Impact on Enrollment	Silver Lakes current enrollment: 322 students/ 41.4% usage; as a result of the proposal: 449 students/ 57.7% usage Silver Palms current enrollment: 459 students/ 56.3% usage; as a result of the proposal: 506 students/ 62.0% usage
Impact on Feeder Patterns	Fixes current split Silver Shores feeder pattern by assigning portion north of Pembroke Road to Silver Palms which feeds to Walter C. Young Middle/ Charles W. Flanagan High
Impact on Neighborhood Integrity	Does not split any neighborhoods
Impact on Distance to School	Some students who can currently walk to Silver Shores will need a bus to Silver Lakes
Impact on School Diversity	Silver Shores: White 46.5%, Black 41.1%, Hispanic 51.2%, FRL 87.7% Silver Lakes: White 50.6%, Black 39.8%, Hispanic 7.7%, FRL 87.3% Silver Palms: White 60.1%, Black 27.5%, Hispanic 50.1%, FRL 48.4%
Impact on Students with Special Needs	Silver Shores: 143 ESE students/ 12 ESE special programs Silver Lakes: 118 ESE students/ 7 ESE special programs Silver Palms: 113 ESE students/ 4 ESE special programs





Hollywood Central Elementary Potential K-8 Reconfiguration

- Reconfigure Hollywood Central Elementary as a K-8 school
- Currently 320 6th-8th grade public school (BCPS + charter) students living in Hollywood Central ES boundary
 - 84 (26.3%) attend Olsen Middle
 - 166 (51.9%) attend charter schools

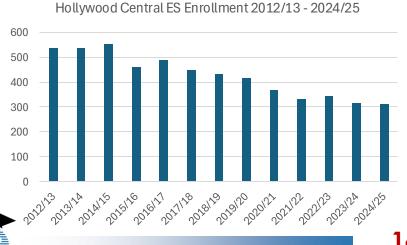


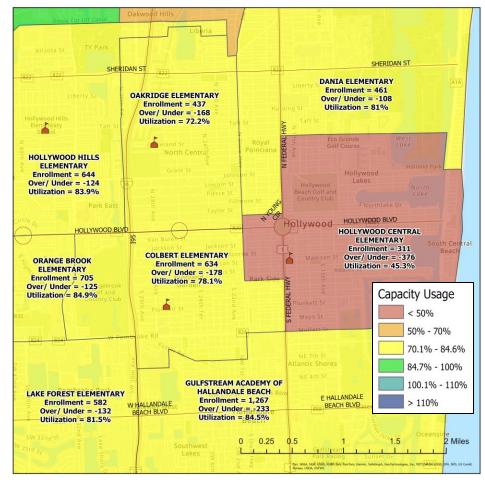




Hollywood Central Elementary Enrollment and Capacity Usage

- Total Students Living In Boundary = 793
- In-Boundary Students Attending = 241
- Percent of Assigned Students
 Attending = 30.4%
- Out-of-Boundary Students = 70
- ESE Classes = 4
- Prekindergarten Classes = 0







Hollywood Central Boundary Considerations

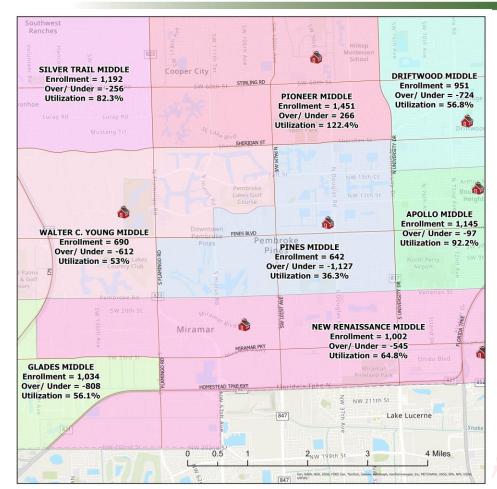
Consideration	
Impact on Enrollment	Hollywood Central Elementary current enrollment= 311 students/ 45.3% capacity usage; proposal would result increase enrollment by adding three grade levels
Impact on Feeder Patterns	No impact; middle school enrollment is a choice option
Impact on Neighborhood Integrity	Improves neighborhood integrity by allowing students to remain in their community from PreK through 8 th grade
Impact on Distance to School	Improves distance to school for 6 th – 8 th grade students who currently have to travel to Olsen Middle
Impact on School Diversity	Is not anticipated to impact diversity as 6 th - 8th grade students will matriculate from elementary grades at Hollywood Central Elementary
Impact on Students with Special Needs	Hollywood Central Elementary: 76 ESE students/ 4 ESE special programs





Pines Middle Potential 6-12 Reconfiguration

- Reconfigure Pines Middle as a 6th 12th grade Collegiate Academy
- Currently 2,204 9th-12th grade public school (BCPS + charter) students living in Pines Middle boundary
 - 976 (44.2%) attend Charles W.
 Flanagan High
 - 188 (8.5%) attend McArthur High
 - 634 (28.8%) attend charter schools



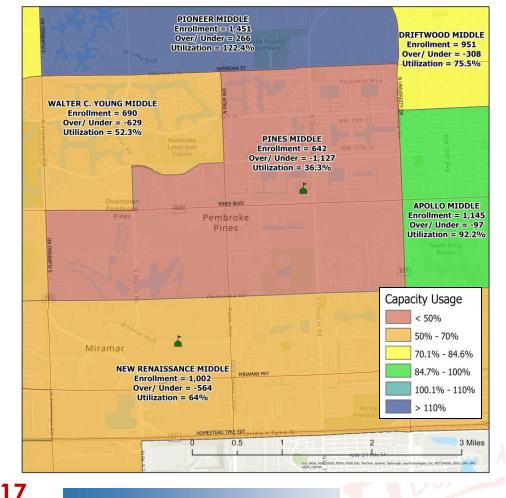




Pines Middle Enrollment and Capacity Usage

- Total Students Living In Boundary = 1,565
- In-Boundary Students Attending = 459
- Percent of Assigned Students
 Attending = 29.3%
- Out-of-Boundary Students = 183
- ESE Classes = 1
- Prekindergarten Classes = 0





Pines MS Enrollment 2012/13 - 2024/25



Pines Middle Boundary Considerations

Consideration	
Impact on Enrollment	Pines Middle current enrollment= 642 students/ 36.3% capacity usage; proposal would result increase enrollment by adding four grade levels
Impact on Feeder Patterns	No impact; high school enrollment is a choice option
Impact on Neighborhood Integrity	No impact on neighborhood integrity
Impact on Distance to School	Improves distance to school for 9 th – 12 th grade students who live close to Pines Middle but further form assigned high schools
Impact on School Diversity	Is not anticipated to impact diversity as 9 th – 12 th grade students will matriculate from middle schhol grades at Pines Middle
Impact on Students with Special Needs	Pines Middle: 106 ESE students/ 1 ESE special program





It is Time to Share Your Input!



Share Thoughts - share your thoughts, questions, or comments in response to open-ended questions, independently and confidentially



Rate Thoughts - read thoughts shared by you and other participants, and rate each one out of 5 stars



View Results - learn what matters to the group by exploring the thoughts and how they were rated. Provide additional feedback via survey





ThoughtExchange



https://tejoin.com/scroll/281792530



20



Proposal Discussion Feedback

- Review of ThoughtExchange Data
- Final Thoughts From the Community
- Process Reflections





Next Steps

- November 20, 2024 North Region Redefining Our Schools Community Meeting @ Coconut Creek Elementary
- December 2, 2024 School Boundary Committee Deliberation Meeting
- December 10, 2024 School Board Rule Development Workshop
- January 22, 2025 Regular School Board Meeting Rule Making





Debra Hixon, Chair Sarah Leonardi, Vice Chair

Lori Alhadeff Maura McCarthy Bulman Brenda Fam, Esq. Dr. Jeff Holness Nora Rupert Rebecca Thompson Dr. Allen Zeman

Dr. Howard Hepburn Superintendent of Schools

The School Board of Broward County, Florida, prohibits any policy or procedure which results in discrimination on the basis of age, color, disability, gender identity, gender expression, genetic information, marital status, national origin, race, religion, sex or sexual orientation. The School Board also provides equal access to the Boy Scouts and other designated youth groups. Individuals whowish to file a discrimination and/or harassment complaint may call the Director, Equal Educational Opportunities/ADA Compliance Department & District's Equity Coordinator/Title IX Coordinator at 754-321-2150 or email eeo@browardschools.com.

Individuals with disabilities requesting accommodations under the Americans with Disabilities Act Amendments Act of 2008, (ADAAA) may call Equal Educational Opportunities/ADA Compliance Department at 754-321-2150 or email eeo@browardschools.com.

browardschools.com



